Housing in Scotland



3.9%

second homes

Planning for housing at a

local level is complicated

(5) (15)

08/09 (V) (V)

source Planning

12* (3)

rom (15) (6)

10-13

12 (1) (5)

12* (3)

Housing

Framework

Year of last update or start of document use

(* indicates first year of document use)

Council

and RSL

24%

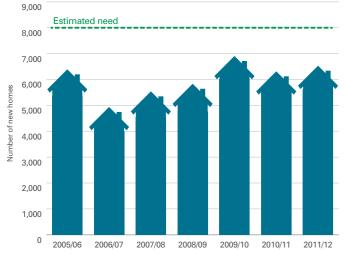
(320,000) (275,000)

11-14 (4) (20

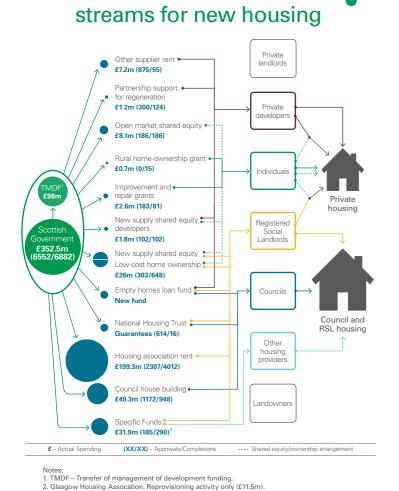
11-14 (5) (20)

supply/land use strategy

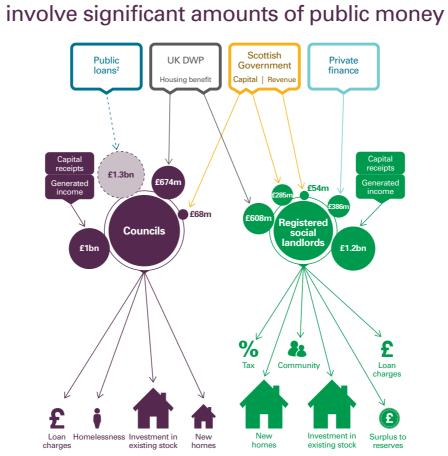
Councils and RSLs have not built the number of new homes that Scottish Government research in 2005 suggested were needed



There are multiple funding



Estimated number of additional households 500,000 Three-quarters of homes in in Scotland in the next 25 years Scotland are in the private sector Reduction in the number of new homes built by the 76% private sector between per cent 2007/08 and 2011/12 Projected increase in 44 the number of single person households per cent between 2012 and 2035 17 Owner-occupie (1.5 million) per cent sector Reduction in the number per cent of households assessed as homeless between 2010/11 Projected increase in the and 2011/12 number of people aged 75 and over between 2012 and 2035



Funding arrangements are complex and

Notes:

1. These figures are approximations based on published information

2. It is not clear how much of this is spent on housing.