Tayside Pension Fund 2016/17 Annual Audit Report

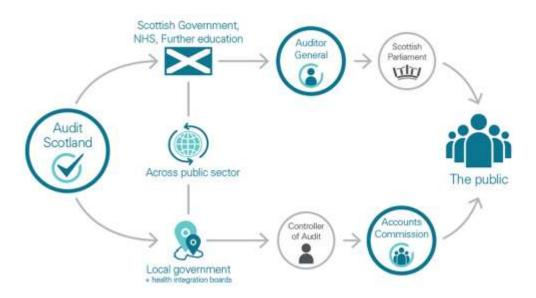


To Members of Dundee City Council as Administering Authority and the Controller of Audit
27 September 2017

Who we are

The Auditor General, the Accounts Commission and Audit Scotland work together to deliver public audit in Scotland:

- The Auditor General is an independent crown appointment, made on the recommendation of the Scottish Parliament, to audit the Scottish Government, NHS and other bodies and report to Parliament on their financial health and performance.
- The Accounts Commission is an independent public body appointed by Scottish ministers to hold local government to account. The Controller of Audit is an independent post established by statute, with powers to report directly to the Commission on the audit of local government.
- Audit Scotland is governed by a board, consisting of the Auditor General, the chair of the Accounts Commission, a non-executive board chair, and two non-executive members appointed by the Scottish Commission for Public Audit, a commission of the Scottish Parliament.



About us

Our vision is to be a world-class audit organisation that improves the use of public money.

Through our work for the Auditor General and the Accounts Commission, we provide independent assurance to the people of Scotland that public money is spent properly and provides value. We aim to achieve this by:

- carrying out relevant and timely audits of the way the public sector manages and spends money
- · reporting our findings and conclusions in public
- identifying risks, making clear and relevant recommendations.

Contents

Key messages	4
Introduction	6
Part 1	8
Audit of 2016/17 annual accounts	
Part 2	11
Financial management	
Part 3 Financial sustainability	16
Part 4 Governance and transparency	19
Part 5 Value for money	22
Appandix 1	26
Appendix 1 Action plan 2016/17	20
Appendix 2	27
Significant audit risks identified during planning	
Appendix 3	30
Summary of national performance reports 2016/17	

Key messages

2016/17 annual report and accounts

- 1 The financial statements give a true and fair view of the financial transactions of the funds during the year ended 31 March 2017 and of the amount and disposition at that date of their assets and liabilities.
- 2 Unqualified opinions on the financial statements, management commentary, annual governance statement and governance compliance statement.
- Working papers were of a good standard and finance staff provided good support to the audit team.

Financial management

- 4 The Fund has effective arrangements in place for financial management. This includes comprehensive reporting of investment performance.
- 5 The Fund had a good year in terms of investment performance. Net returns for the Main Fund were higher than most Scottish Local Government Pension Schemes.

Financial sustainability

- 6 Funding levels remain good. The 2017 triennial valuation will provide an updated valuation and form the basis for future employers' contribution levels.
- 7 The continued increase in pension payments in excess of contributions received will make funding pension payments increasingly challenging. Cash flow projections show that the Fund will continue to rely on investment income to pay pensions.
- 8 The Transport Pension Fund has been repatriated to the Main Fund in 2017/18. An employer contribution rate of 40% has been calculated and although this cannot guarantee adequate funding to meet pension liabilities, the risk is not considered significant.

Governance and transparency

- 9 The Annual Report and Accounts are considered and approved by the Council's Scrutiny Committee rather than the Pension Sub-committee. This is contrary to approved governance arrangements.
- 10 Although the Pension Sub-committee has delegated responsibility for the Fund's governance arrangements, its remit excludes audit arrangements for the Fund.
- 11 Decisions are transparent with Pension Sub-committee papers and detailed minutes of meetings of the Pension Sub-committee available on Dundee City Council's website.

Value for money

- 12 The Fund's investment performance is subject to regular review and scrutiny by the Pension Sub-committee.
- 13 The Main Fund marginally underperformed against its benchmark in 2016/17 but outperformed benchmarks over the longer term. The Transport Fund has outperformed its one year and longer term benchmarks.
- 14 Some Fund Managers have failed to achieve their one year investment performance benchmark, with one, a property based portfolio, also failing to achieve the 3, 5 and 10 year benchmarks. The performance of this fund manager continues to be monitored.
- 15 There is scope for improvement in the mechanism for reporting administration performance.

Introduction

- **1.** This report is a summary of our findings arising from the 2016/17 audit of Tayside Pension Fund (the Fund). The audit covered the main Tayside Pension Fund and Tayside Transport Pension Fund.
- **2.** The scope of our audit was set out in our Annual Audit Plan presented to the March 2017 meeting of the Scrutiny Committee. This report comprises:
 - an audit of the annual accounts
 - consideration of the wider dimensions set out in the Code of Audit Practice (2016) as illustrated in Exhibit 1.

Exhibit 1
Audit dimensions



Source: Code of Audit Practice 2016

- 3. The main elements of our audit work in 2016/17 have been:
 - an interim audit of the fund's main financial systems and governance arrangements
 - an audit of the fund's 2016/17 annual accounts including the issue of an independent auditor's report setting out our opinions.
- **4.** Dundee City Council is the administering authority for the pension fund. It is responsible for establishing effective governance arrangements and ensuring that financial management is effective. The Council delegates this responsibility to the Pension Sub-committee.

- **5.** Our responsibilities as independent auditor are established by the Local Government (Scotland) Act 1973, the Code of Audit Practice (2016), and supporting guidance, and are guided by the auditing profession's ethical guidance.
- **6.** As public sector auditors we provide independent opinions on the annual accounts. We also review and report on the arrangements within the Fund to manage its performance and use of resources such as money and assets. In doing this, we aim to support improvement and accountability.
- 7. Further details of the respective responsibilities of management and the auditor can be found in the Code of Audit Practice (2016).
- 8. This report raises matters from the audit of the annual accounts, risks or control weaknesses. Communicating these does not absolve management from its responsibility to address the issues we raise, and to maintain adequate systems of control.
- 9. Our annual audit report contains an action plan at Appendix 1. It sets out specific recommendations, responsible officers and dates for implementation.
- **10.** As part of the requirement to provide fair and full disclosure of matters relating to our independence, we can confirm that we have not undertaken non-audit related services. The 2016/17 audit fee was set out in our Annual Audit Plan and as we did not carry out any work additional to our planned audit activity, the fee remains unchanged.
- 11. This report is addressed to both the members of the Scrutiny Committee and the Controller of Audit and will be published on Audit Scotland's website www.auditscotland.gov.uk.
- 12. We would like to thank all management and staff who have been involved in our work for their co-operational and assistance during the audit.

Part 1

Audit of 2016/17 annual accounts



Main judgements

The financial statements of Tayside Pension Fund give a true and fair view of the financial transactions of the funds during the year ended 31 March 2017 and of the amount and disposition at that date of their assets and liabilities.

Unqualified opinions were issued on the 2016/17 annual accounts.

Working papers were of a good standard and finance staff provided good support to the audit team.

Unqualified audit opinions

- **13.** The Annual Report and Accounts for the year ended 31 March 2017 were approved by the Scrutiny Committee on 27 September 2017. We reported, within our independent auditor's report:
 - an unqualified opinion on the financial statements
 - unqualified audit opinions on the management commentary, annual governance statement and governance compliance statement.
- **14.** Additionally, we have nothing to report in respect of those matters which we are required by the Accounts Commission to report by exception.

Submission of annual accounts for audit

- **15.** We received the unaudited annual accounts on 29 June 2017, in line with our agreed audit timetable.
- **16.** The working papers provided with the unaudited accounts were of a good standard and finance staff provided good support to the audit team which helped ensure the final accounts audit process ran smoothly.

Risks of material misstatement

17. Appendix 2 provides a description of those assessed risks of material misstatement that were identified during the planning process which had the greatest effect on the overall audit strategy, the allocation of staff resources to the audit and directing the efforts of the audit team. Also, included within the appendix are wider dimension risks, how we addressed these and conclusions.

The annual report and accounts are the principal means of accounting for the stewardship of its resources and its performance in the use of those resources.

Materiality

- 18. Materiality defines the maximum error that we are prepared to accept and still conclude that that our audit objective has been achieved. The assessment of what is material is a matter of professional judgement. It involves considering both the amount and nature of the misstatement.
- **19.** Our initial assessment of materiality for the annual accounts was undertaken during the planning phase of the audit. Specifically with regard to the financial statements, we assess the materiality of uncorrected misstatements, both individually and collectively.
- 20. On receipt of the annual report and accounts we reviewed our materiality calculations. The materiality levels set for Tayside Pension Fund are summarised in Exhibit 2.

Exhibit 2

Materiality values

Materiality level	Amount
Overall materiality – This is the calculated figure we use in assessing the overall impact of audit adjustments on the financial statements. It was set at 10% of contributions receivable for the year ended 31 March 2017.	Main Fund £9.54 million Transport Fund £44,000
Performance materiality – This acts as a trigger point. If the aggregate of errors identified during the financial statements audit exceeds performance materiality this would indicate that further audit procedures should be considered. Using our professional judgement we have calculated performance materiality at 50% of overall materiality.	Main Fund £4.77 million Transport Fund £22,000
Reporting threshold (i.e., clearly trivial) – We are required to report to those charged with governance on all unadjusted misstatements in excess of the 'reporting threshold' amount. This has been calculated at 1% of overall materiality (with a maximum level of £100,000).	Main Fund £95,000 Transport Fund £2,200

Evaluation of misstatements

21. There were no material adjustments to the financial statements arising from our audit.

Significant findings

- 22. International Standard on Auditing 260 requires us to communicate to you significant findings from the audit. There was one significant finding arising from the audit of the financial statements to bring to your attention.
- 23. Approval of the Tayside Pension Fund Annual Report and Accounts: A report on the Fund's Governance Compliance Statement was presented to the Pension Sub-committee on 26 May 2017. The report stated that the Subcommittee's responsibilities include receiving and agreeing the Annual Report and Accounts. This process has not been followed this year or in previous years and instead the Council's Scrutiny Committee has undertaken these responsibilities.

This is contrary to the approved arrangements for the Fund. We understand that the timing of the Sub-committee meetings did not facilitate this in 2016/17 but this should be reviewed to ensure that the approved governance arrangements are in place in 2017/18.

24. Further information, including a recommendation on this matter are included in the governance arrangements section of this report at page 18.

Other Findings

25. Our audit identified a number of presentational and disclosure issues which were discussed with management. These were adjusted and reflected in the audited financial statements.

Part 2

Financial management



Main judgements

The Fund has effective arrangements in place for financial management. This includes comprehensive reporting of investment performance.

The Fund's investment performance was good. Net returns for the Main Fund were higher than most Scottish funds.

Financial performance in 2016/17

26. Pension fund finances are independently assessed every three years by an actuary. This assessment determines the employer contribution rates and deficit funding payments for the upcoming three year period and takes account of the strength of employer covenants and the Fund's investment strategy.

27. The Fund's performance in 2016/17 is summarised in Exhibits 3 and 4.

Exhibit 3

Main fund - Assets, liabilities, funding level and investment performance

Increase in net assets per custodian



£605	million
~000	

(+21.30%)

£3.445 billion

Closing net assets

Increase in estimated actuarial liabilities



£1.022 billion

(+30.25%)

£4.401 billion

Closing liabilities

Funding level



99.8%

2014 Funding valuation

2017 Triennial funding valuation due December 2017

Investment performance



22.07%

Return on investments 2016/17

12.31%

Return on investments over 5 years

Source: Tayside Pension Fund 2016/17 Annual Report and Accounts

- **28.** The net assets of the Main Fund increased to £3.445 billion at 31 March 2017 from £2.840 billion at 31 March 2016. This increase of £0.605 billion (21.3%) reflected a good year for global equities.
- **29.** During 2016/17 contributions to the Main Fund amounted to some £95.422 million. This was less than the benefits paid out which totalled £106.231 million. Including Administration Expenses of £1.378 million there was a net withdrawal from dealings with members of £12.187 million.
- **30.** At the March 2014 Triennial Funding Valuation the Fund was assessed by the actuary, Barnett Waddingham, to be 99.8% funded. In addition to this, a volatility reserve was created to provide for future volatility of investment returns. The funding level, together with the volatility reserve means that overall the investment assets were slightly higher than the liabilities. The 2017 triennial valuation due at the end of 2017 will provide an up to date funding position.
- **31.** In addition to the Triennial Funding Valuation, the Fund's actuary also undertakes a valuation of pension fund liabilities (actuarial present value of promised retirement benefits) at the accounting date as required by International Accounting Standard (IAS) 26, and calculated in line with IAS 19 assumptions. This uses the same base data as the Triennial Funding Valuation rolled forward to the current financial year, taking account of changes in membership numbers and updating assumptions to the current year. This valuation is not carried out on the same basis as that used for setting employer contribution rates and the Fund does not take account of liabilities to pay pensions and other benefits in the future.
- **32.** The actuarial present value of promised retirement benefits estimates the Fund's liabilities rising from £3.379 billion at 31 March 2016 to £4.401 billion at 31 March 2017 (£1.022 billion increase). It should be recognised that not all funds have liabilities assessed on the same prudential scales. The use of differing actuarial firms and assumptions creates difficulties in direct comparisons. It should be noted that this valuation is an accounting estimate.

Financial management is about financial capacity, sound budgetary processes and whether the control environment and internal controls are operating effectively.

Exhibit 4 Transport fund - Assets, liabilities, funding level and investment performance

Increase in estimated Increase in net **Funding** actuarial Investment liabilities level assets performance £9.545 million £10.029 million 99.9% 19.5% 2014 Funding Return on (+15.72%)(+19.862%)valuation investments 2016/17 £60.529 million 11.23% £70.246 million 2017 Triennial funding valuation Closing net assets Closing liabilities Return on due December 2017 investments over 5 years

Source: Tayside Pension Fund 2016/17 Annual Report and Accounts

- 33. The net assets of the Transport Fund increased to £70.246 million at 31 March 2017 from £60.701 million at 31 March 2017, an increase of £9.545 million (15.72%).
- **34.** Contributions to the Transport Fund were £0.440 million compared to benefits paid out of £2.154 million. Including administration expenses of £0.047 million there was a net withdrawal from dealings with members of £1.761 million. This has resulted from pensioners increasing and active members decreasing, a trend that is likely to continue.
- **35.** The Transport Fund's funding level at the last triennial valuation was 99.9%. Like the Main Fund, the Transport Pension Fund also had a volatility reserve which meant that overall the investment assets were slightly higher than the liabilities. In June 2017, the Transport Fund was repatriated into the Main Fund. Further information on the repatriation is noted at page 16.

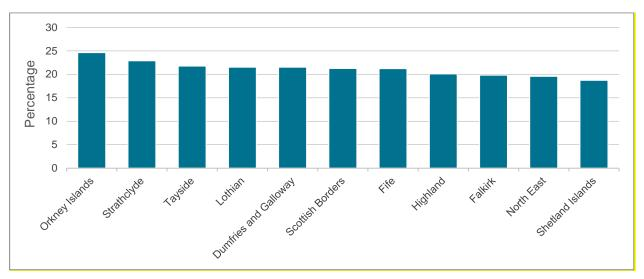
Financial management arrangements

- 36. The Executive Director of Corporate Services for Dundee City Council is the proper officer responsible for Tayside Pension Fund. The financial regulations of Dundee City Council, as administering authority, apply to the pension fund. We consider these to be comprehensive and current and promote good financial management.
- 37. Investment and administration performance reports are submitted to the Pension Sub-Committee quarterly. Reports are comprehensive detailing the performance of fund managers and comparing their performance against specific benchmarks. The reports also include commentaries from each fund manager.
- 38. Based on evidence reviewed, the financial management arrangements in place were assessed as good.

Financial outcomes

39. 2016/17 has been a relatively good year for investment performance for most pension funds across Scotland. We have carried out a comparison of the investment performance of the main fund in 2016/17 compared to other funds. The outcome of our review is illustrated in Exhibit 5 and shows that Tayside Pension Fund had the third highest net return on investment (based on unaudited figures).

Exhibit 5
LGPS pension funds – Net return on investment 2016/17 (unaudited figures)



Source: 2016/17 LGPS pension funds' unaudited financial statements

Internal controls

- **40.** As part of our audit we identify and inspect the key internal controls in those accounting systems which we regard as significant for the production of the financial statements. Our objective is to gain assurance that Tayside Pension Fund has systems of recording and processing transactions which provide a sound basis for the preparation of the financial statements.
- **41.** We concluded that the controls were operating effectively. No significant internal control weaknesses were identified during the audit which could affect the Fund's ability to record, process, summarise and report financial and other relevant data so as to result in a material misstatement in the financial statements.

Fraud prevention and detection

- **42.** We assessed the Fund's arrangements for the prevention and detection of fraud. The Fund relies on the administering body's (Dundee City Council) arrangements for the prevention and detection of fraud and corruption. These include the Code of Conduct for members and officers, a whistleblowing policy and an anti-fraud strategy.
- **43.** We concluded that appropriate arrangements were in place for preventing and detecting fraud and corruption in 2016/17.

National Fraud Initiative

- **44.** The National Fraud Initiative (NFI) in Scotland is a counter-fraud exercise coordinated by Audit Scotland. It uses computerised techniques to compare information about individuals held by different public bodies, and on different financial systems, to identify 'matches' that might suggest the existence of fraud or error.
- **45.** NFI activity is summarised in <u>Exhibit 6.</u> Through investigation of recommended matches the Tayside Pension Fund is now recovering £14,651 of pension payments.

Exhibit 6

Total number of matches



186

Number recommended for investigation



186

Completed/closed investigations



177

Source: NFI website

Part 3

Financial sustainability



Main judgement

Funding levels remain good. The 2017 triennial valuation will provide an updated valuation and form the basis for future employers' contribution levels.

The continued increase in pension payments in excess of contributions received will make funding pension payments increasingly challenging. Cash flow projections show that the fund will continue to rely on investment income to pay pensions.

The Transport Pension Fund has been repatriated to the Main Fund in 2017/18. An employer contribution rate of 40% has been calculated and although this cannot guarantee adequate funding to meet pension liabilities, the risk is not considered significant.

Funding position

- **46.** The March 2014 triennial valuation reports that the Main Fund's assets were sufficient to meet 99.8% of its liabilities. For the Transport Fund, assets were sufficient to meet 99.9% of its liabilities.
- **47.** Following legal, actuarial and investment opinion and consultation with the employers of the Main Fund, the Pension Sub-Committee approved a proposal to repatriate the assets and liabilities of the single employer Tayside Transport Fund back to the main fund. The aim of the proposal was to improve efficiencies. The repatriation took place in June 2017.
- **48.** The repatriation has an impact on the funding of the Main Fund. Following the repatriation, an actuarial contribution rate of 40% was agreed for Xplore Dundee (the employer in Tayside Transport Fund). Whilst this cannot guarantee adequate funding to meet pension liabilities, the risk is not considered significant to have any material impact on the employer contribution rates for the Main Fund.
- **49.** The fund actively monitors its cash flow position. Indications are that negative cash flows will be an on going trend, although auto-enrolment is expected to have a positive impact on the cash flow position. Looking forward, it is anticipated that the Fund will have to rely on investment income to pay pensions for at least the next two years.
- **50.** Contribution rates and deficit payments will be considered by the Actuary at the 2017 triennial funding valuation. Following this, officers will review and update the Funding Strategy Statement.
- **51.** We have concluded that despite forecast cash flows being negative in the medium to long term, management has taken this into account with its investment

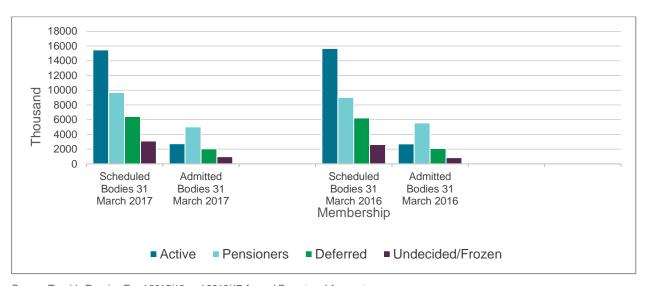
Financial sustainability looks forward to the medium and longer term to consider whether the Fund maintains the capacity to meet the current and future needs of its members.

- **52.** The Fund recognises the need to ensure that it has, at all times, sufficient liquid assets to be able to pay pensions, transfer values, costs, charges and other expenses. It is the Fund's policy that such expenditure is met, in the first instance, from incoming employer and employee contributions to avoid the expense of disinvesting assets. The cash flow position is monitored on a daily basis to ensure that all cash requirements can be met.
- **53.** The Fund holds sufficient cash to meet the likely benefit payments. Additionally, the Fund holds sufficient assets in liquid or readily realisable form to meet any unexpected cash flow requirements so that the realisation of assets will not disrupt the Fund's overall policy.

Membership levels

54. The Fund is a multi-employer fund with 3 Local Authorities, and 42 other employers. The 2016/17 membership profile is shown at <u>Exhibit 7</u>, with comparative figures for 2015/16. The number of active members continues to outweigh the number of pensioners.

Exhibit 7Tayside Pension Fund membership



Source: Tayside Pension Fund 2015/16 and 2016/17 Annual Report and Accounts

- **55.** Membership of the Fund increased by 1,214 to 46,044 members at 31 March 2017. However the number of active members decreased from 18,391 to 18,230.
- **56.** The Fund gives its members a guarantee that in exchange for contributions during their employment, the Fund will pay a pension until the end of each member's life. It is important that the fund maintains the capacity to meet the current and future needs of its members.

Contributions

57. Following the last triennial valuation in 2014, the Actuary agreed employer contribution rates with individual employers for the period 2015 to 2018. An element of these employer costs includes deficit recovery contributions to support

employers financial planning. Employer contributions will be updated following the 2017 Triennial Valuation.

58. The approximate split of all contributions received in 2016/17 is set out at Exhibit 8.

Exhibit 8
Contributions in 2016/17

	Administering authority £m	Other scheduled bodies £m	Admitted bodies £m	Total £m
Employer contributions	19.559	34.204	11.339	65.102
Employee contributions	7.034	12.217	4.267	23.518
Strain Contributions	2.135	0.978	0.682	3.795
Deficit Recovery Contributions	-	-	0.697	0.697

Source: Tayside Pension Fund 2016/17 Annual Report and Accounts

59. The Fund reported a deficit from dealings with members of £12.187 million in 2016/17. This means that pension payments exceeded member contributions and investment income was used to ensure pensions were paid. The Fund's cash flow projections show that the Fund will continue to rely on investment income to pay pensions. The continued increase in pensioners in the Fund's membership will make funding pension payments increasingly challenging over the longer term.

Part 4

Governance and transparency



Main judgements

The Annual Report and Accounts are considered and approved by the Council's Scrutiny Committee rather than the Pension Sub-committee. This is contrary to approved governance arrangements.

Although the Pension Sub-committee has delegated responsibility for the Fund's governance arrangements, its remit excludes audit arrangements for the Fund.

Decisions are transparent with Pension Sub-committee papers and detailed minutes of meetings of the Pension Sub-Committee available on **Dundee City Council's website.**

Governance arrangements

- **60.** The main functions of the Fund are the management and investment of scheme funds and administration of scheme benefits. These functions are carried out in accordance with the Local Government Pension Scheme (Scotland) Regulations which are statutory instruments made under the Superannuation Act 1972 and Public Service Pensions Act 2013.
- **61.** Dundee City Council is the administering body for Tayside Pension Fund. The Council has delegated responsibility for the management of the Fund to the Pension Sub-committee. This Sub-committee, supported by the Pension Board, is responsible for establishing arrangements that ensure the proper conduct of the affairs of Tayside Pension Fund.
- **62.** The Sub-committee is also responsible for ensuring that decisions are made within the terms of the Local Government Pension Scheme and for preparing, maintaining and publishing the Governance Compliance Statement. The Pension Sub-committee and Pension Board meet jointly on a quarterly basis.
- **63.** As noted page 9, the Sub-committee's responsibilities include receiving and agreeing the Annual Report and Accounts but these responsibilities are carried out instead by the Council's Scrutiny Committee. The Sub-committee's remit also contains no direct reference to the audit arrangements for the Fund, which are included in the remit of Dundee City Council's Scrutiny Committee. The Subcommittee has no mechanism for taking reports on these areas.

Governance and transparency is concerned with the effectiveness of scrutiny and governance arrangements, leadership and decision-making and transparent reporting of financial and performance information.

Recommendation 1

The governance processes should be reviewed to ensure that the approved arrangements for the Annual Report and Accounts are adhered to. Consideration should also be given to including audit arrangements within the remit of the Pension Sub-committee.

- **64.** Employers are required to submit year end contribution returns by May for the preceding 31 March year end. This is an important control over the accuracy of pension contributions received and recorded in the pensions systems. This is of increased importance following the introduction of CARE, as the member benefit statement requires actual salary data from all employers. All year end contribution returns relating to 2016/17 have been received by the administering authority.
- **65.** We also reviewed various other aspects of governance that apply to the Fund including standing orders, financial regulations and arrangements for reporting breaches of regulation to the Pensions Regulator. We have nothing to report in relation to these matters. No breaches of regulation have been reported to the Pensions Regulator.
- **66.** Overall, we have concluded that subject to the issue highlighted above on the respective responsibilities of the Pension Sub-committee and the Council's Scrutiny Committee, the Fund has adequate governance arrangements in place which support good governance and accountability.

Internal audit

- **67.** Internal audit provides the Fund with independent assurance on the Fund's overall risk management, internal control and corporate governance processes.
- **68.** The internal audit function is carried out by Dundee City Council. We carried out a review of the adequacy of the internal audit function and concluded that it operates in accordance with the Public Sector Internal Audit Standards (PSIAS) and has sound documentation standards and reporting procedures in place.
- **69.** To avoid duplication effort we aim to place reliance on the work of internal audit wherever possible. In 2016/17 we did not place any formal reliance on internal audit reviews for the purpose of obtaining direct assurance for our financial statements work. However, we considered the findings from internal audit's report on Pension Fund Treasury Management as part of our wider dimension work.

Transparency

- **70.** Transparency means that the public, in particular pension fund members have access to understandable, relevant and timely information about how the Fund is taking decisions and how it is using resources.
- **71.** There is evidence from a number of sources which demonstrate the Fund's commitment to transparency. For example, the Pension Sub-Committee and Pensions Board meetings are held in public and the Fund's annual accounts are available on the Fund's website.
- **72.** Review of the Fund's website identified publication of relevant and current policies, governance documents and financial and funding information.
- **73.** Overall, we concluded that the Fund conducts its business in an open and transparent manner.

Good Practice

74. All members of the Pension Sub-Committee and Pension Board underwent an intensive training program during the year which concluded with all completing and passing the Pensions Regulator Trustee Public Sector and Defined Benefits Toolkit assessments.

Part 5

Value for money



Main judgements

The Fund's investment performance is subject to regular review and scrutiny by the Pension Sub-committee.

The Main Fund marginally underperformed against its benchmark in 2016/17 but outperformed benchmarks over the longer term. The Transport Fund has outperformed its one year and longer term benchmarks.

Some Fund Managers have failed to achieve their one year investment performance benchmark, with one, a property based portfolio, also failing to achieve the 3, 5 and 10 year benchmarks. The performance of this fund manager continues to be monitored.

There is scope for improvement in the mechanism for reporting administration performance.

Investment performance

75. The Pension Sub-Committee meets on a quarterly basis. A review of fund managers' performance is a standing item on the Sub-committee's agenda. At each meeting, committee members receive a report outlining overall fund performance including an analysis of risks and returns.

76. Exhibits 9 and 10 show the Funds' investment performance. In the year to 31 March 2017 the Main Fund return of 22.07% slightly underperformed the benchmark return of 22.64%, although it outperformed all other time periods (3, 5 and 10 years). In the year to 31 March 2017 the Transport Fund return of 19.50% slightly outperformed the benchmark return of 18.62% and outperformed all other time periods (3, 5 and 10 years). As shown earlier in Exhibit 5 net investment performance compared favourably with other LGPS Funds in Scotland.

Value for money is concerned with using resources effectively and continually improving services.

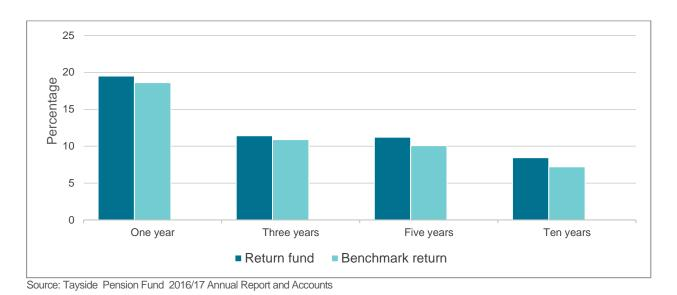
Exhibit 9
Main Fund investment performance



Source: Tayside Pension Fund 2016/17 Annual Report and Accounts

Exhibit 10
Transport Fund investment performance

previous full calendar year.



77. The fund uses seven fund managers. Individual investment manager performance is reported on a quarterly basis to the Pension Sub-Committee. The external investment advisor, AON Hewitt attends the meetings in an advisory capacity, when required. AON Hewitt also provides an annual report to the Pension Sub-Committee each March covering the managers' and fund performance for the

78. Some fund managers fell below their one year benchmark returns in 2016/17 - Baillie Gifford UK Equities, Fidelity Investment Management, Schroders and Legal & General for the Main Fund (Legal and General only slightly) and Baillie Gifford UK Equities for the Transport Fund. Schroders also fell below its longer term benchmark returns (3, 5 and 10 years) for the Main Fund. The Schroders

performance is due to their investment in property, the Continental European Property Fund, prior to the 2008 property crash. Although the investment represents less than 2% of the Fund's overall property portfolio, the impact of the property market fall continues to be felt. The performance of this portfolio continues to be monitored quarterly.

- **79.** Quarterly meetings are held with all the fund managers and fund managers attend the Pension Sub-Committee meetings on a rotational basis to make presentations.
- **80.** Investment return and risk are inextricably linked and it is not possible for us to comment on the relative performance of the fund's investments given the risk exposure of the asset allocation and investments made. However, the asset allocation is largely in line with the Fund's investment strategy. The investment objective of the fund is to maximise the overall return whilst maintaining a prudent and balanced investment exposure.

Administration Performance

- **81.** The workload of the pension administration section continues to grow primarily due to the introduction of the career average pension scheme (CARE) from 1 April 2015. Other factors impacting on the administration workload include auto enrolment, requests generated via freedom of choice, the Guaranteed Minimum Payment reconciliation and increased voluntary early retirement workload.
- **82.** We highlighted the increased pressure on the administration section in our Annual Audit Plan, with the workload continuing to stretch the existing resources available. This coupled with the loss of experienced staff members led to the need to consider outsourcing the backlog workload. At that time, we were advised of the potential outsourcing of some of the section's workload.
- **83.** Subsequently, two service providers were appointed in June 2017, one to carry out the Guaranteed Minimum Pension reconciliation which is due to be submitted to HMRC by December 2018 and one to process the legacy backlog of specific cases. Two temporary staff have also been recruited for a period of six months from April/May 2017. It is too early to assess the impact of these additional resources.
- **84.** A report on administration performance is reported to the Pension Subcommittee but this focuses on the volume of key tasks undertaken and does not provide details of performance against target performance levels or comparatives with prior years. There is also no regular reporting of benchmarking performance data to members (benchmark administration costs data is available from the Chartered Institute of Public Finance and Accountancy (CIPFA)).

Recommendation 2

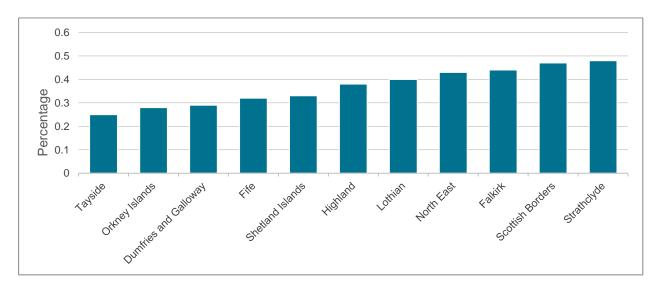
The Fund should consider changes to reporting its administration performance to incorporate performance against targets and regular reporting of benchmarking performance data.

Management expenses

- **85.** There are three main categories of management expense, with the largest being investment management costs. Other expenses are the cost of the administration services provided by the council and the governance fees for actuarial and audit services.
- **86.** CIPFA published revised guidance on local government pension scheme management expenses. This guidance sets out a framework for the reporting of investment management costs and was applied from 2016/17. The new guidance

- **87.** Investment manager fees are agreed in the respective mandates governing their appointments. Generally these are based on the market value of the investments under their management and therefore increase or reduce as the value of these investments changes.
- **88.** Investment management expenses for the Main Fund have increased from £7.589 million in 2015/16 to £8.516 million in 2016/17. Investment management expenses for the Transport Fund have increased from £0.207 million in 2015/16 to £0.217 million in 2016/17. The increases are due to the expenses being linked to the market value of investments.
- **89.** Exhibit 11 shows figures for total management expenses relative to net assets across the Scottish Local Government Pension Funds, with investment management expenses for Tayside Pension Fund highlighted. The Fund had the lowest percentage in Scotland.

Exhibit 11
Investment management expenses



Source: 2016/17 unaudited local government pension funds' financial statements

- **90.** The additional information on the cost of LGPS investment management services is now available and enables the Fund to review and benchmark its level of management expenses.
- **91.** Overall, we have concluded that the Fund has adequate arrangements in place for monitoring investment performance and scrutinising investment management expenses. There is scope for improvement in the mechanism for reporting administration performance.

National performance audit reports

92. Audit Scotland carries out a national performance audit programme on behalf of the Accounts Commission and the Auditor General for Scotland. During 2016/17, we published a number of reports which are of direct interest to the Fund. These are outlined in Appendix 3 accompanying this report.

Appendix 1

Action plan 2016/17

2016/17 recommendations for improvement



Page Issue/risk no.



Recommendation



Agreed management action/timing

19 1. Governance arrangements

The current processes for considering and approving the Annual Report and Accounts is contrary to the approved arrangements. In addition, audit arrangements for the Fund are not included within the remit of the Pension Subcommittee.

Risk:

Members of the Pension Subcommittee do not have the opportunity to consider significant areas of governance and compliance relating to the Fund. The governance processes should be reviewed to ensure that the approved arrangements for the Annual Report and Accounts are adhered to. Consideration should also be given to including audit arrangements within the remit of the Pension Sub-committee.

Changes to the remit and terms of reference will be amended. The Annual Report and Accounts and all audit reports will be considered by the Pension Sub-committee.

Responsible officer. Senior Manager – Financial Services

Agreed date. Immediate (June 2018 for the unaudited Annual Report and Accounts).

23 2. Administration Performance

Administration performance reporting could be improved to include details of performance against target performance levels or comparatives with prior years. There is also no reference to benchmarking performance data (benchmark administration costs data is available from the Chartered Institute of Public Finance and Accountancy (CIPFA)).

Risk:

Management is unable to demonstrate the specific pressures on administration services and the impact of those pressures on providing the service.

The Fund should consider changes to reporting its administration performance to incorporate performance against targets and regular reporting of benchmarking performance data to members.

Administration performance against target will be reported in line with our Administration Strategy, which relies on the full adoption by employers of PensionsWeb by December 2017.

Administration cost data is monitored in "Covalent" the Council's performance monitoring system and is also reported on to the Pension Sub-committee in the Annual Business Plan. We will extend this to report benchmarking the data available from CIPFA, and incorporate this annually in one of the quarterly administration performance reports.

Responsible officer. Senior Manager – Financial Services



Page Issue/risk no.



Recommendation



Agreed management action/timing

Agreed date. March 2018.

Appendix 2

Significant audit risks identified during planning

The table below sets out the audit risks we identified during our planning of the audit and how we addressed each risk in arriving at our conclusion. The risks are categorised between those where there is a risk of material misstatement in the annual report and accounts and those relating our wider responsibility under the *Code of Audit Practice 2016*.

Αı	udit risk	Assurance procedure	Results and conclusions
Ri	sks of material misstatement	in the financial statements	
1	Risk of fraud over income and expenditure	Evaluate the effectiveness of systems of internal control, including analytical procedures	Evaluated the effectiveness of systems of internal control and tested the internal controls.
	ISA 240 The auditor's responsibilities relating to fraud in an audit of financial statements includes certain	on income and expenditure and testing of key internal controls	Analytical review of income streams and expenditure carried out.
	requirements relating to the auditor's consideration of fraud.	Detailed testing of transactions focusing on the areas of	Reviewed the content of service auditor reports.
	ISA 240 requires auditors to presume a risk of fraud where income streams are significant. The Fund receives a material amount of income from a variety of sources including pension contributions and investment income.	greatest risk. Review the content of service auditor reports.	Conclusion: We did not identify any instances of income and expenditure being materially misstated.
	Additionally, the Code of Audit Practice requires consideration of the risk of fraud over expenditure. The Fund incurs significant expenditure on pension payments.		

2 Risk of management override of controls

Management has the ability to manipulate accounting records and prepare fraudulent financial statements by overriding controls that otherwise appear to be operating effectively.

Detailed testing of journal entries

Review of accounting estimates

Focused testing of accruals and prepayments

Evaluation of significant transactions that are outside

Carried out detailed testing of journal entries.

Reviewed accounting estimates for bias.

Tested year end accruals and prepayments.

Conclusion: Our work did not identify any material errors that

A	udit risk	Assurance procedure	Results and conclusions
		the normal course of business.	required adjustment to the financial statements.
3	Valuation of Investments Valuation of investments can be one of the more volatile elements of financial statements. There is a significant degree of subjectivity in the measurement and valuation of investments. This includes level 3 investments such as unquoted equity where valuations use techniques that require significant judgement in determining appropriate assumptions This subjectivity represents an increased risk of misstatement in the financial statements.	Review the work of an expert (professional valuer) in accordance with ISA500 Evaluate the significant assumptions and judgements made in the valuation of unquoted assets and liabilities. Test valuations to valuation reports and/or other supporting documentation.	Reviewed the work of the actuary. Agreed valuations of investments to valuation reports provided by the global custodian. Conclusion: Our work did not identify any material errors that required adjustment to the financial statements.
4	Changes to financial reporting There are changes to the accounting code for the 2016/17 financial statements, including: • presentational changes to the format of the fund account. • application of IFRS 13 Fair value measurement has been applied to pension fund investments • new recommended disclosures in respect of management expenses. There is a risk of material misstatement, if these changes are not properly implemented.	Communication with officers on the technical details of the changes Review disclosures as part of our financial statements audit Review the calculation of investment management expenses and confirm to supporting evidence.	We reviewed the Annual Report and Account presentation to ensure changes to the Code had been applied. Conclusion The Fund Account was prepared in accordance with the Code. Testing confirmed that investments were measured at fair value, however fair value disclosures were incomplete as the global custodian had not provided all the required information. This is to be reviewed for 2017/18. Management expenses were disclosed in accordance with the Code.

Risks identified from the auditor's wider responsibility under the Code of Audit Practice

5 Pension administration performance

A review of pension administration was undertaken in 2015 and highlighted various areas for improvement. One continuing issue is in relation to the capacity of the service. A report to members in December 2016 highlighted the increased voluntary early retirement workload continues to stretch the existing resources available. This coupled with the

Review pension administration performance through administration performance indicators

Monitor the outcome of the outsourcing proposal.

Administration performance focusses on the volume of key tasks undertaken by the administration section.

Reviewed Quarterly Pension Administration Performance reports presented to the Pension Sub-committee.

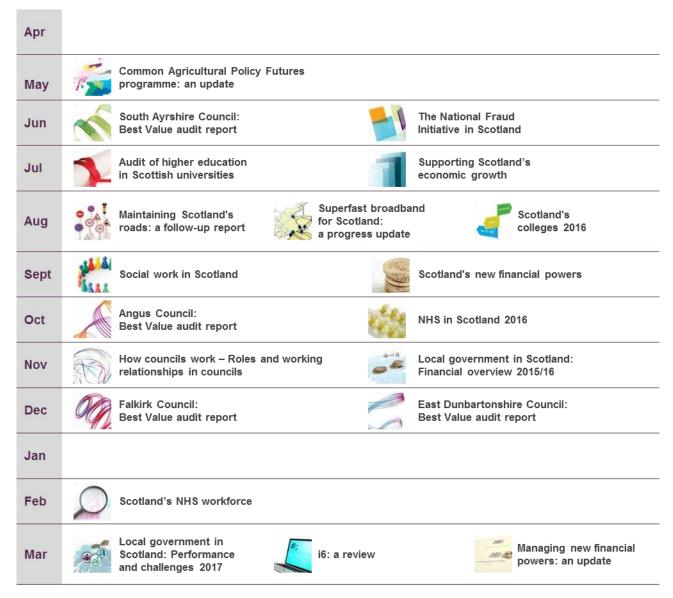
Conclusion: Improvements to administration performance reporting have been recommended (see recommendation 2).

Αι	udit risk	Assurance procedure	Results and conclusions
	loss of experienced staff members has led to the need to consider outsourcing the backlog workload.		
6	Local government elections The 2017 local government elections will result in changes in the elected members. There is a risk that there is a loss of specialist pension fund skills and experience amongst members. To ensure members understand their roles and have the necessary skills to make informed decisions and provide effective scrutiny, development and training will be required. The Audit Scotland publication How Councils Work on the role	Review the arrangements for the induction and training of new members.	Reviewed arrangements for induction and training: Conclusion: A programme of induction training and refresher training took place for all members.
	of councillors provides guidance in this area.		
7	Repatriation of the Transport	Monitor developments in this	Monitored developments.
	In December 2016, Members agreed in principle to a proposal for the repatriation of the Transport Pension Fund to the main Tayside Pension Fund. The proposal aims to improve efficiencies in respect of the Funds and is subject to final agreement of employer contribution rate (currently proposed as 40%) and guarantee as required by Tayside Pension Fund specialist advisors. If approved, a risk remains that the agreed employer contribution rate will be inadequate to meet pension liabilities.	area.	Conclusion: Repatriation of the Transport Fund took place on 30 th June 2017. No significant risks have been identified.

Appendix 3

Summary of national performance reports 2016/17





Pension fund relevant reports

Local Government in Scotland Financial Overview 2015/16 – LGPS Supplement – November 2016.

Tayside Pension Fund

If you require this publication in an alternative format and/or language, please contact us to discuss your needs: 0131 625 1500 or info@audit-scotland.gov.uk

For the latest news, reports and updates, follow us on:





Audit Scotland, 4th Floor, 102 West Port, Edinburgh EH3 9DN T: 0131 625 1500 E: info@audit-scotland.gov.uk www.audit-scotland.gov.uk